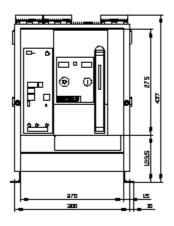
SIEMENS

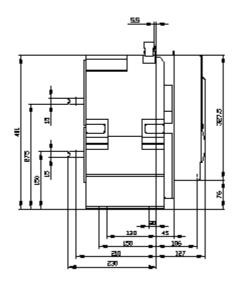
Data sheet

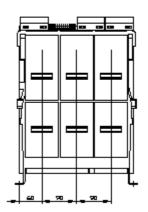
3WL1112-2CB32-1AA2

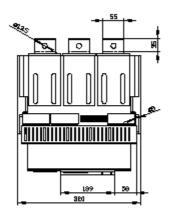
	fixed-mounted circuit breaker 3-pole, size I, IEC In=1250A to 690V, AC50/60Hz Icu=55kA at 500V rear connection horizontal
Model	
product brand name	SENTRON
product designation	ACB
design of the product	IEC 60947-2
design of the actuating element	Pushbutton
type of the driving mechanism	Manual operating mechanism with mechanical closing
type of the driving mechanism / motor drive	No
design of the overcurrent release	ETU25B
General technical data	
number of poles	3
size of the circuit-breaker	1
utilization category	B
circuit-breaker / Design	3WL1
Voltage	
Rated insulation voltage Ui	1 000 V
insulation voltage / rated value	1 000 V
operating voltage	
at AC / at 50/60 Hz / rated value	690 V
Protection class	
protection class IP	IP20
protection class IP / on the front	IP20
protection function of the overcurrent release	LSI
Dissipation	
power loss [W]	
 for rated value of the current / at AC / in hot operating state / per pole 	35 W
• maximum	105 W
Current	
continuous current / rated value / maximum	1 250 A
continuous current / rated value	1 250 A
adjustable current response value current	
 of the current-dependent overload release / full- scale value 	1 250 A
 of instantaneous short-circuit trip unit / initial value 	25 000 A
 of instantaneous short-circuit trip unit / full-scale value 	25 000 A
Main circuit	
operating frequency	
• 1 / rated value	50 Hz
• 2 / rated value	60 Hz
operational current	
• at 40 °C / rated value	1 250 A
• at 50 °C / rated value	1 250 A
• at 55 °C / rated value	1 250 A
• at 60 °C / rated value	1 250 A
• at 65 °C / rated value	1 250 A
• at 70 °C / rated value	1 210 A
Auxiliary circuit	

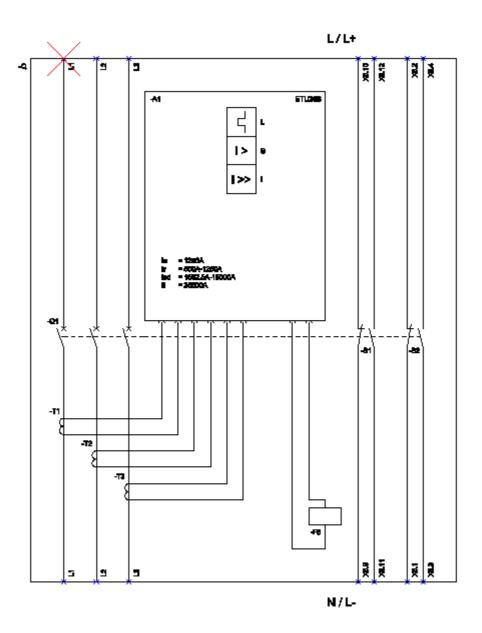
number of NC contacts / for auxiliary contacts	2
number of NO contacts / for auxiliary contacts	2
Suitability	
suitability for use	Plant / motor protection
Adjustable parameters	
adjustable current response value current / of the current- dependent overload release / initial value	500 A
Product details	
product component	
• trip indicator	Yes
voltage trigger	No
undervoltage release	No
design of the auxiliary switch	2 NO + 2 NC
product extension / optional / motor drive	Yes
Product function	
product function	
grounding protection	No
phase failure detection	Yes
Display and operation	
	without diaplay
display version	without display
Short circuit	
breaking capacity operating short-circuit current (Ics)	
• at 415 V / rated value	55 kA
at 500 V / rated value	55 kA
at 690 V / rated value	42 kA
 breaking capacity maximum short-circuit current (Icu) / at 415 V / rated value 	55 kA
 breaking capacity maximum short-circuit current (Icu) / at 500 V / rated value 	55 kA
 breaking capacity maximum short-circuit current (Icu) / at 690 V / rated value 	42 kA
Connections	
arrangement of electrical connectors / for main current circuit	Main connection rear side horizontal
type of electrical connection / for main current circuit	busbar connection
Mechanical Design	
height	439.5 mm
width	320 mm
depth	337 mm
fastening method	fixed mounting
Environmental conditions	
ambient temperature / during operation	
• minimum	-20 °C
• maximum	70 °C
ambient temperature / during storage	
• minimum	-40 °C
• maximum	70 °C
Certificates	
reference code	
acc. to DIN EN 61346-2	Q
• acc. to IEC 81346-2	Q
Further information	
Industry Mall (Online ordering system)	
https://mall.industry.siemens.com/mall/en/en/Catalog/produc	
Service&Support (Manuals, Certificates, Characteristics, FAQs,) https://support.industry.siemens.com/cs/ww/en/ps/3WL1112-2CB32-1AA2	
Image database (product images, 2D dimension drawings, 3D models, device circuit diagrams,) http://www.automation.siemens.com/bilddb/cax_en.aspx?mlfb=3WL1112-2CB32-1AA2	
Tender specifications	











L (Long Time Delay / Disclastichets); S (Most Time Delay / Enrichlussichets, Eurschlussichets); I (Instantanzons / Enrichlussichets, unverzögert); FS (Engleich für trip unit / Amalésimgest); S1 - S8 (Anxiliary writch / Bilfeschalter);

last modified:

3/30/2020 🖸